



36





12









I N D E X

ORIGINAL CHAPEL PARKET

The widest choice of the finest floors

Original Chapel Basilica Panels & Patterns

Original Chapel Flooring

Original Chapel Parket
Original Chapel Basilica

Original Chapel Cathedral Original Chapel Hermitage

Original Chapel Convent
Original Chapel Parish
Original Chapel Minster

Original Chapel Monastery
Original Chapel Abbey

Original Chapel Priory

Custom-made extras

Special Projects

Icon Explanation

Sustainability

Colours

Unique by nature

IO

12

18

26

30

32

36

42

44

Original Chapel Flooring

Unique by Nature

A secluded monastery, where timeless traditions are kept alive. The buildings lovingly looked after by their inhabitants, who know every crack in the walls, every knot in the wooden flooring. Their feet have left traces of wear on the floors in the rooms and hallways, telling a story of ancient routines. Welcome to the world of Original Chapel flooring.

The Original Chapel stamp is your seal of quality for the most exclusive, Dutch-made wooden flooring. The Original Chapel story is one of a distinctive natural product, manufactured in an environmentally friendly way.

NATURAL IDENTITY

We use only the best European oak to create Original Chapel flooring. We respect the natural variation in the wood; every tree is unique, and so are our products. Working and living on an Original Chapel floor will add your own signature, making it even more beautiful. It's why we describe Original Chapel floors as unique by nature.

HAND MADE

Original Chapel is produced entirely in-house, from raw timber to finished product. We begin work immediately once your order is placed, so your flooring is made for you and you alone. Want to go a step further? Then work with us to create a custom-made floor that meets your exact wishes. Unique by nature indeed.

A BRAND BY HOUTINDUSTRIE SCHIJNDEL

Original Chapel is manufactured by Houtindustrie Schijndel, a leading international wood processing and flooring company based in the Netherlands. We have a rich history as a woodworking business, and thirty years of experience in the production of wooden flooring.

From our woodworking origins, we have invested heavily in specialized skills and machinery. This makes our wood planing unparalleled, and allows us to make the highest quality flooring in the business.



O4 ORIGINAL CHAPEL PARKET O5

The widest choice of the finest floors

There is an Original Chapel floor for every interior and taste, from sleek and contemporary to warm and traditional. For domestic and commercial use, in large or small spaces, both in solid wood and engineered. Choose a classic floorboard or an intricate panel in a selection of colours and finishes.

STRICT QUALITY STANDARDS


Every product bearing the Original Chapel stamp meets our strictest quality standards. This means they are suitable for use in tough domestic environments and demanding commercial environments alike. Our highly satisfied clients live and work on Original Chapel floors in homes, restaurants, offices, hotels and shops.

MAXIMUM COMFORT

Our engineered flooring is suitable for use with underfloor cooling and heating. Add to this the ease of maintenance of our product and you have a floor that offers maximum comfort.

FOR YEARS TO COME

Every single floor is finished by hand, so you can be sure it is truly unique. A special protective layer makes Original Chapel floors extremely durable. Choosing from our collection means selecting one of the best floors available, to be enjoyed for years to come.



Timeless. Beautiful. At home in every environment. **FLOOR** Original Chapel Parket FINISHING Bruce DIMENSION 20 x 185 mm

ORIGINAL

ORIGINAL CHAPEL PARKET

The original collection that started it all. And still as popular as ever. Timeless. Beautiful. At home in every environment. The planks in the Original collection have a unique planed surface that ensures a warm, natural appearance.

The collection is available in a total of 43 colours and two types: Castle – solid oak planks with micro-bevelled edges; and In Between engineered oak floor planks with micro-bevelled edges.


While the standard appearance is unaged, the collection can be distressed to create an older, timeworn appearance. This patented process involves causing intended random superficial damage to the wood.





CHAPEL PARKET

SPECIFICATIONS



N Remarkable. Memorable. HARLEM Classical. Beautiful. FLOOR Original Chapel Basilica FINISHING Bruce **DIMENSION** 20 x 145 mm

BASILICA

ORIGINAL CHAPEL BASILICA

Take a modern interior back in time - or return an old interior to its former glory. That's the power of Basilica. Without bevelled edges, the almost seamless V-joints that are feature of Basilica produce a floor that looks as if it has been made from a single piece of wood. Remarkable. Memorable. Classical. Beautiful.


This collection is available in 43 colours and is aged to give each Basilica floor an even older appearance. Our unique patented distressing process creates a random and natural aged look, oozing craftsmanship. At your request Basilica is available unaged. And if none of the 10 standard panels match what you have in mind, we can help you design and create your own unique panels in the available colours.

Available type of floors are: Basilica Castle – solid oak planks with handscraped bevelled edges; Basilica In Between - engineered oak floor planks with handscraped bevelled edges; and Basilica panels - solid 20 mm or In Between oak panels with hand-scraped bevelled edges.





SPECIFICATIONS



IO | ORIGINAL CHAPEL PARKET ORIGINAL CHAPEL PARKET | II







Albert (81 x 81 cm)



Versailles (81 x 81 cm)





(66 x 66 cm)



Renaissance (81 x 81 cm)



Empire (66 x 66 cm)





Castel (81 x 81 cm)



Chantilly (84 x 84 cm)



Variance (66 x 66 cm)



Hungarian point (various widths and lengths)



Herringbone (various widths and lengths)



PANELS & PATTERNS

ORIGINAL CHAPEL BASILICA


As beautiful as a good old honest floorboard is, some interiors demand a little more than straight lines. Original Chapel offers you a choice of 10 panels and 2 patterns, from the classic Herringbone to the intricate Chateau. Match the era of a building or add a classic twist to a modern interior – the choice is yours.







SPECIFICATIONS



I2 | ORIGINAL CHAPEL PARKET ORIGINAL CHAPEL PARKET | 13











Wooden flooring that pushes the concept of an aged appearance to the maximum. FLOOR Original Chapel Cathedral FINISHING DIMENSION 20 x 185 mm

CATHEDRAL

ORIGINAL CHAPEL CATHEDRAL

Go back centuries with the Cathedral collection. Wooden flooring that pushes the concept of an aged appearance to the maximum. Inspired by the great cathedrals and castles of Europe, this rich floor catches the eye with flamed colour effects on roughed up spots, and hand-scraped edges. Every plank tells a story. A story of time passing and past.

This collection is available in 38 colours. Each plank is scraped to create an apparently rough surface. A wire wool treatment ensures the planks are actually smooth to the touch. A coloured oil brings out the flaming colour effects in damaged areas.

Available styles are: Cathedral Castle – solid oak floor planks with hand-scraped bevelled edges; and Cathedral In Between – engineered oak floor planks with hand-scraped bevelled edges.



CHAPEL CATHEDRAL

SPECIFICATIONS



Not everything in life has to be genteel and delicate.

HERMITAGE

ORIGINAL CHAPEL HERMITAGE

Not everything in life has to be genteel and delicate. Rough is also ready. With its distinctive bandsaw-treated surface, the woods in the Hermitage collection feature a finely irregular structure and coarse-looking stripes to create a tough, true grit appearance. The result is a vibrant living or working space that's simply bursting with energy, character and vitality.


This collection is available in 38 different colours whose appearance is heightened by the rough stripes left behind by the band saw. There are two available styles: Hermitage Castle – rough-sawn, solid oak floors with micro-bevelled edges; and Hermitage In Between – rough-sawn, engineered oak planks with micro-bevelled edges.







SPECIFICATIONS



Recalling the romance of stumbling on and entering a remote mountain chapel. Original Chapel Convent

DIMENSION 20 x 185 mm

CONVENT

ORIGINAL CHAPEL CONVENT


This is the collection that perhaps draws most strongly on our name. Combining the centuries-old feeling of our Cathedral collection with the rough edge of our Hermitage, the Convent collection recalls the romance of stumbling on and entering a remote mountain chapel or isolated 15th century tower. Simple yet because of this somehow deeply honest, Convent will bring a smile to your face every time you walk on it.

This collection is available in 38 colours. There are two available styles: Convent Castle – rough-sawn and scraped, solid oak floors with microbevelled edges; and Convent In Between – rough-sawn and scraped, engineered oak planks with micro-bevelled edges.





SPECIFICATIONS












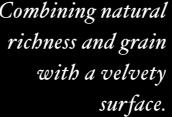



PARISH

ORIGINAL CHAPEL PARISH

There's something about walking with bare feet on a quality wooden floor that just feels so enjoyable and comforting. A real sensory treat. Yet even the best can be improved upon. Our Parish collection combines natural richness and grain with a velvety surface that feels truly delightful underfoot. A special brushing process accentuates the grain and structure of the plank while making it somehow feel soft to the touch. Beautiful knots and dramatic character marks burst into life to create a floor of real depth, texture and character.


This collection is available in 43 different colours. There are two available styles: Parish or Parish Extra Castle - brushed or extra brushed solid oak floors with micro-bevelled edges; and Parish or Parish Extra In Between – brushed or extra brushed engineered oak planks with micro-bevelled edges.







SPECIFICATIONS



24 | ORIGINAL CHAPEL PARKET ORIGINAL CHAPEL PARKET | 25

Inspired by life at its most raw. FLOOR Original Chapel Minster FINISHING Howden DIMENSION 20 x 225 mm

MINSTER

ORIGINAL CHAPEL MINSTER

Lashing waves, a merciless sun beating down, the 24/7 of the city – Minster collection floors are inspired by life at its most raw. Their unique weathered look is the result of an intense colour process involving no less than 17 different treatments, and a crafting process that makes a feature of the wood's natural grain and texture. The result is something truly exceptional.


This collection is available in 11 colours and the grain is clearly and strikingly visible. There is just one available style: Minster In Between – engineered oak planks with micro-bevelled edges.





CHAPEL MINSTER

SPECIFICATIONS



When an unforgettable impact is called for. FLOOR Original Chapel Monastery FINISHING DIMENSION 20 x 305 mm

MONASTERY

ORIGINAL CHAPEL MONASTERY


The super-wide planks that form the basis of the Monastery collection create a sense of scale and cachet that make these woods ideal for big, open spaces where an unforgettable impact is called for.

This collection is available in 54 colours, aged and not aged finishes, and the planks measure up to 38 cm wide – and three to five metres long. Available styles are: Monastery Castle - extra-wide, solid oak planks without micro-bevelled edges; and Monastery In Between – engineered oak planks without micro-bevelled edges.





SPECIFICATIONS



FLOOR FINISHING DIMENSION Original Chapel Abbey Clark 20 x 70 mm



ABBEY

ORIGINAL CHAPEL ABBEY

Sometimes you just have to take a stand and not go with the flow. Be different. Rub against the grain. Or as in this case, across it. Our crosscut Abbey collection consists of floors made of small wood blocks that have been cut across the grain and glued on a plywood base, to create a unique looking floor that truly is different. Once experienced, never forgotten. Unrepeatable. Incomparable. Dramatic.

Original Chapel Abbey is available in 43 colours. There is just one available style: Abbey In-Between – engineered oak planks without micro-bevelled edges.





CHAPEL ABBEY

SPECIFICATIONS



A flooring solution that works as hard as it is beautiful.

PRIORY

ORIGINAL CHAPEL PRIORY

Looking for a flooring solution that works as hard as it is beautiful? Something that will withstand the drum of hundreds of feet crossing it every day? A floor that will transform a commercial project into a statement of intent? Look no further. Our Priory collection of narrow, premium quality planks are designed to butt join together to create a single sweep that is beautiful to the eye, tough underfoot and fantastically easy to maintain and long-lasting.

This collection is available in 43 colours. There is just one available style: Priory In Between – engineered oak planks without microbevelled edges.





CHAPEL PRIORY

SPECIFICATIONS











THE PERFECT COLOUR FOR EVERY MOOD, SPACE, TIME AND PLACE

Subtle, striking, classic or contemporary ~ the choice is youh

Original Chapel wooden flooring is available in a wide range of colours. In total, we offer 56 colours, tints and shades, but do note that not all colours are available in every collection. Ask your Original Chapel stockist for advice.



02 | Elk



03 | Reef



04 | Gulf



05 | Elsey



06 | Bruce




07 | Canyon



08 | Bunya



29 | Bryce




09 | Channel



10 | Clark



11 | Egmont



26 | Catlin



27 | Joshua



28 | Lion



12 | Brecon




13 | Mesa



14 | Peak



15 | Breton



16 | Terra



17 | Teide



18 | Palmar



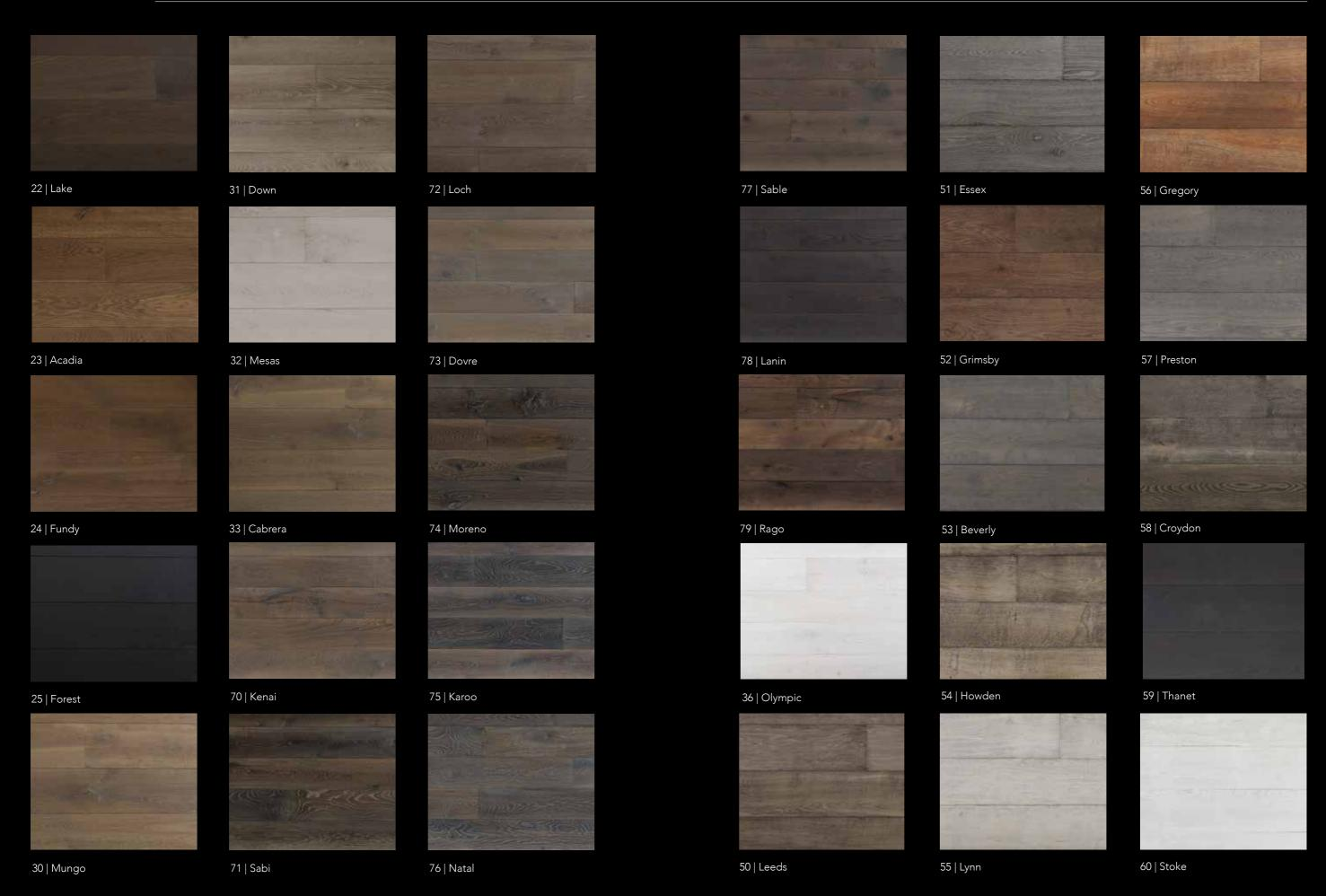
19 | Emas




20 | Kutai



21 | Broads






















CUSTOM-MADE EXTRAS

A perfect fit and finish make all the difference between a nice interior and a stunning one. We feel our floors deserve our quality custom-made extras, from skirting boards to wall panelling and complete staircase claddings. Created to your exact specifications, they provide the finishing touch to any interior.













SPECIAL PROJECTS

Custom designed floors for home, office, shop, restaurant and more

Special projects usually demand a little extra from our floors. They have to fit the architecture of a newlydesigned home, the company colour scheme of an office, or the heavy traffic of a restaurant or shop. Drawing on our extensive range of colours, designs, finishes and patterns, we can help you create a custom floor that brings out the unique character of any space it's used in.

Original Chapel floors are unique by nature, but what all of them, even our custom made ones, have in common: They are wonderful to look at, wonderful to walk on and wonderfully easy to maintain. Feel free to get in touch to discuss your individual needs.





SUSTAINABILITY

Distinctive flooring made with respect for the environment

Original Chapel is all about making the most of wood. This means we produce the finest floors available, while minimising the environmental impact of our process. This is how...



WE USE WOOD FROM RESPONSIBLY MANAGED FORESTS

We use only wood from forests managed according to sustainable principles and with FSC and PEFC certification.

WE CONTROL EVERY STEP OF THE PROCESS

By being actively involved with the sawmills, we oversee the process from the very start. From that time right through to the final inspection of the finished product, every part of the process is in our own hands.

WE USE GREEN PROCESSES AND TECHNOLOGIES

We employ various natural colouring processes to achieve our beautiful range of colours. Our organic oils are biodegradable. More than 3000 roof top solar panels supply power to our production facility in Schijndel. Any waste wood is used to generate electricity and heat for our drying, oiling and finishing processes, for heating our buildings, and to provide green energy to our facility and more than 3,000 homes.
















ICON EXPLANATION





Treated: finesawn surface



Treated: scraped surface



Treated: brushed surface



Treated: burned surface



Thickness solid: 15 mm



Thickness solid: 20 mm



Thickness solid: 25 mm



Thickness engineered: 20 mm, 6 mm oak toplayer



Thickness engineered: 15 mm, 4 mm oak toplayer



Widths: variable between 60 and 285 mm



Widths: variable between 60 and 245 mm



Widths: variable between 290 and 385 mm



Width: 70 mm



Width: 85 mm



Lengths: variable between 1500 and 3000 mm



Lengths: variable between 3000 and 5000 mm



Length: 700 mm



Length: variable between 1000 and 1200 mm



Bevelled edges



Without bevelled edges



Handscraped bevelled



Grades: Premier



Grades: Rustic A



Grades: Rustic Mix

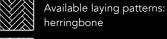


Grades: Rustic B



boards (planks) / custom

Available laying patterns:



herringbone Available laying patterns: Hungarian point



Available laying patterns: variety of panels



Not distressed surface



Distressed surface



Fire class C



Fire class D



Suitable for underfloor cooling



Suitable for underfloor heating





CE certified



FSC certified 100%



FSC certified mix

All rights reserved. No material from this publication may be copied, stored in a computer database, nor published in any form whatsoever, whether electronic, mechanic, by photocopying, recording or in any other manner, without the written permission of Houtindustrie Schijndel BV, Timberline BV or any of their associated companies, hereinafter: HIS. HIS can not be held liable for any damage resulting from the use of this brochure. This text was composed with $utmost\ care.\ However,\ HIS\ cannot\ be\ held\ liable\ for\ damage\ resulting\ from\ any\ error\ appearing\ in\ this\ publication.$



